

Cindy Gregg

MONTHLY MEMBERSHIP PROGRESS REPORT

District 14 T

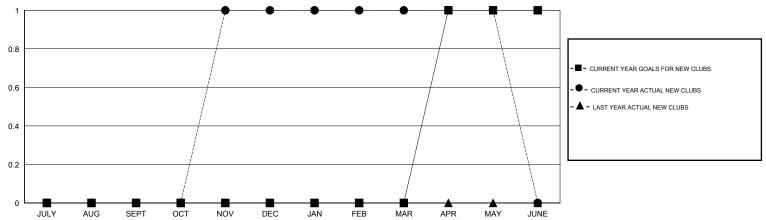
Results as of: 5/31/2016

LOCATION PENNSYLVANIA

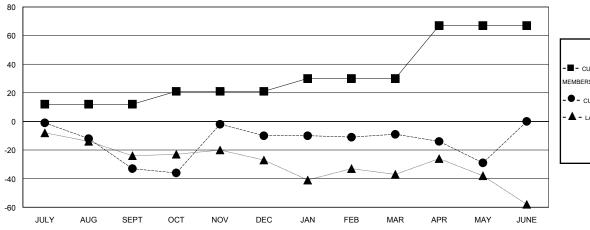
M				


		Clubs					Members		
RESULTS FOR 2015-2016					RESULTS FOR 2015-2016				
QUARTER	NEW CLUB GOAL	NEW CLUBS	DROPPED CLUBS	NET GAIN/LOSS	QUARTER	NEW MEMBER GOAL	CHARTER AND NEW MEMBERS ADDED	DROPPED MEMBERS	NET GAIN/LOSS
JULY/AUG/SEPT	0	0	1	-1	JULY/AUG/SEPT	12	17	50	-33
OCT/NOV/DEC	0	1	0	1	OCT/NOV/DEC	9	52	29	23
JAN/FEB/MAR	0	0	0	0	JAN/FEB/MAR	9	24	23	1
APR/MAY/JUNE	1	0	0	0	APR/MAY/JUNE	37	6	26	-20

GOALS AND ACTUAL NEW CLUBS CUMULATIVE



GOALS AND ACTUAL MEMBERS CUMULATIVE





- CURRENT YEAR ACTUAL MEMBERS

- ▲ - LAST YEAR ACTUAL MEMBERS

DROPPED CLUBS: 1		
DROPPED MEMBERS		
DECEASED	28	
CLUB CANCELLED	0	
OTHER	100	
TOTAL	128	

27 CLUBS OF 45 ADDED 1 OR MORE NEW MEMBERS	GENDER DISTRIBL MALE FEMALE	1,116 (77.34%) 327 (22.66%)	
CLICK HERE FOR HEALTH ASSESSMENT DATA	FAMILY UNIT MEMBERS HEAD OF HOUSEHOLD		288 142

NON-HEAD OF HOUSEHOLD